

Please write clearly in	block capitals.	
Centre number	Candidate number	
Surname		
Forename(s)		_
Candidate signature	I declare this is my own work.	_

A-level PHYSICS

Paper 3 Section B Engineering physics

Materials

For this paper you must have:

- a pencil and a ruler
- a scientific calculator
- a Data and Formulae Booklet
- a protractor.

Instructions

- Use black ink or black ball-point pen.
- Fill in the boxes at the top of this page.
- Answer all questions.
- You must answer the questions in the spaces provided. Do not write outside the box around each page or on blank pages.
- If you need extra space for your answer(s), use the lined pages at the end of this book. Write the question number against your answer(s).
- Do all rough work in this book. Cross through any work you do not want to be marked.
- Show all your working.

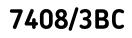
Information

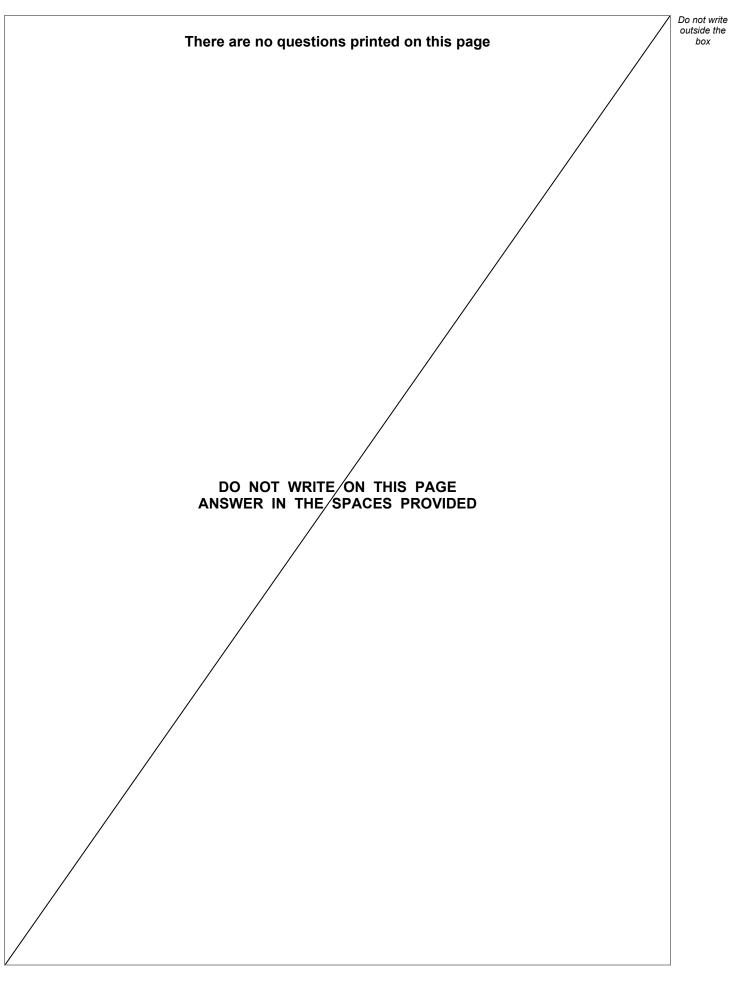
- The marks for questions are shown in brackets.
- The maximum mark for this paper is 35.
- You are expected to use a scientific calculator where appropriate.
- A Data and Formulae Booklet is provided as a loose insert.



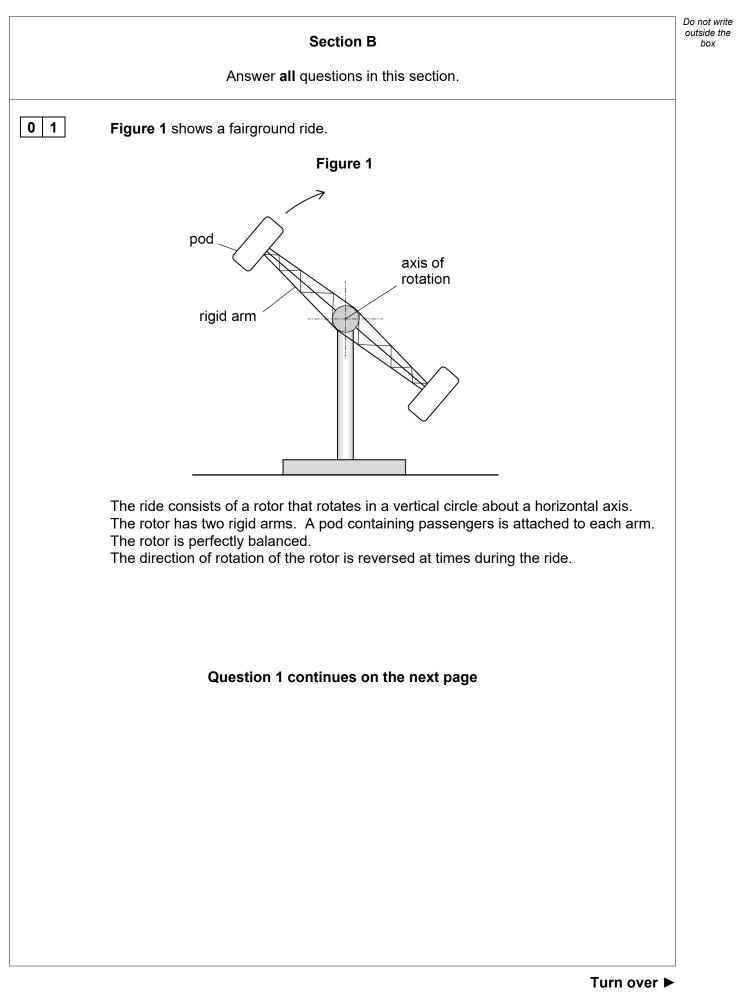
Time allowed: The total time for both sections of this paper is 2 hours. You are advised to spend approximately 50 minutes on this section.

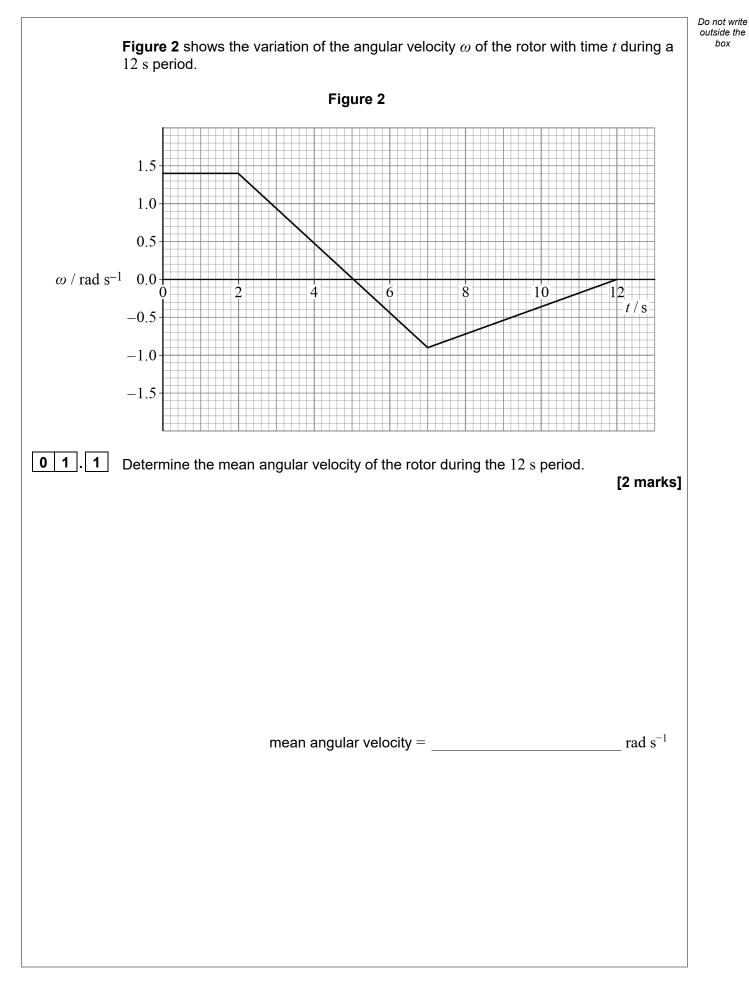
For Examiner's Use	
Question	Mark
1	
2	
3	
4	
TOTAL	







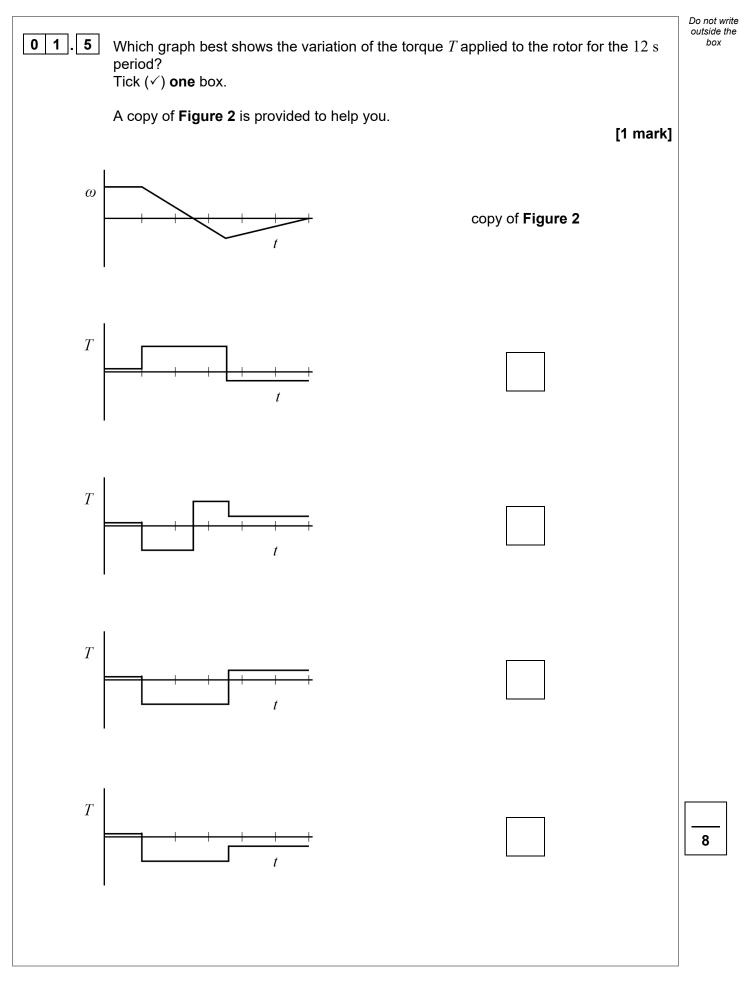




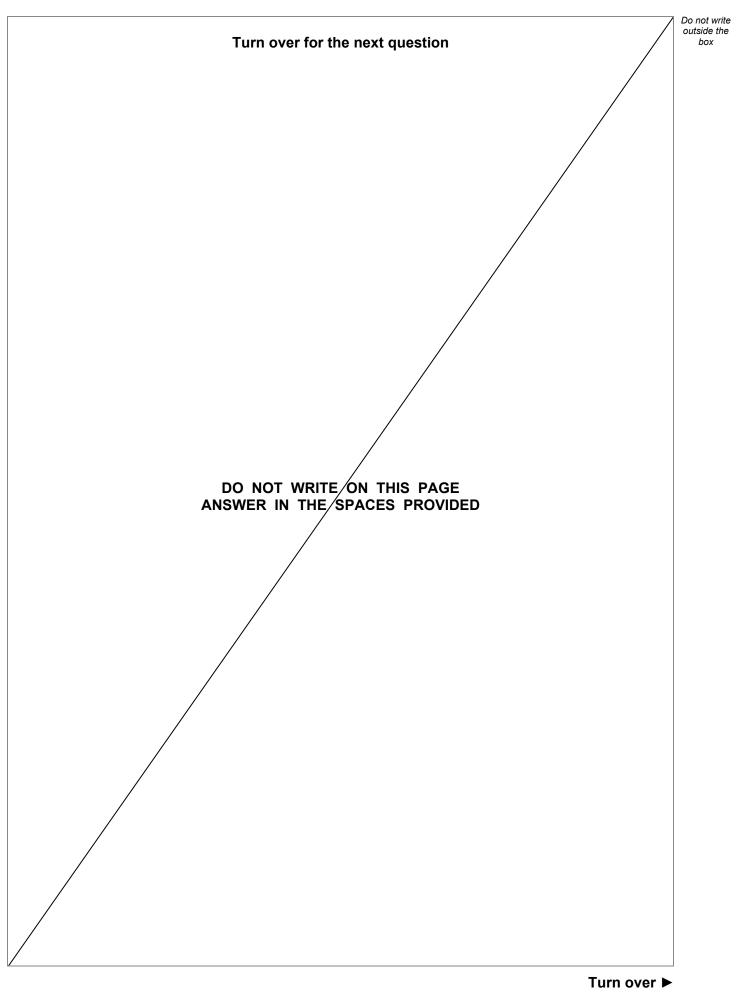


		Do not write
	The moment of inertia of the rotor about its axis of rotation is 2.1×10^4 kg m ² . A constant frictional torque of 390 N m acts at the bearings of the rotor.	outside the box
0 1.2	Calculate the power output of the driving mechanism during the first 2 s shown in Figure 2 .	
	[1 mark]	
	power output = W	
0 1.3	Calculate the maximum torque applied by the driving mechanism to the rotor during	
	the 12 s period. [3 marks]	
	maximum torque = N m	
0 1 . 4	Calculate the magnitude of the angular impulse on the rotor between $t = 2.0$ s and $t = 7.0$ s.	
	[1 mark]	
	angular impulse = $_$ N m s	
	Question 1 continues on the next page	
	Turn over ►	











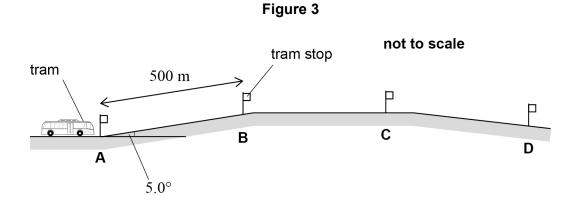
0 2 A moving tram is powered by energy stored in a rapidly spinning flywheel.

When the tram is at a tram stop, the flywheel is 'charged' by being accelerated to a high rotational speed.

The mass of the tram, flywheel and passengers is $1.46\times 10^4\,kg.$

The distance between tram stops is 500 m.

Figure 3 shows that between stops **A** and **B** the track is inclined at a constant 5.0° to the horizontal.



The tram must travel 500 m along this incline on one charge of energy.

The total resistive force on the tram due to its motion is constant at 1.18 kN.

The flywheel is a solid steel disc of diameter 1.00 m. It has a moment of inertia of 62.5 kg m^2 .



Do not write outside the

box


			o not w utside i
0 2 . 1	Calculate the minimum angular speed of the flywheel when the tram leaves that the tram reaches stop B using only energy stored in the flywheel.	stop A so	box
		[3 marks]	
	minimum angular speed =	rad s ⁻¹	
0 2 . 2	Between stops C and D the tram travels downhill.		
	Suggest two advantages of keeping the flywheel connected to the driving w when the tram travels downhill.	heels	
		[2 marks]	
	1		
	2		
		I	



02.3	The same tram is to be used on a track where the stops are further apart, so the flywheel system needs to be modified.	Do not wr outside th box
	Discuss the design features of the flywheel that will enable it to store more energy without increasing the mass of the tram.	
	In your answer you should consider:	
	 the design of the flywheel how the choice of materials used to make the flywheel is influenced by its design and maximum angular speed 	
	 other design aspects that allow for high angular speeds of the flywheel. [6 marks] 	



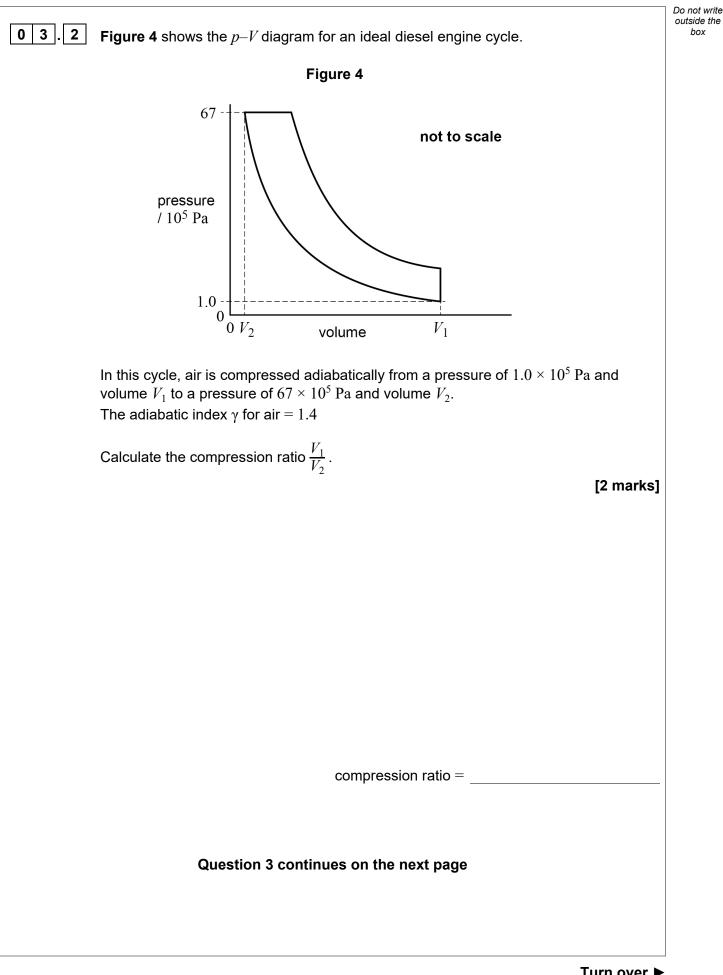
10



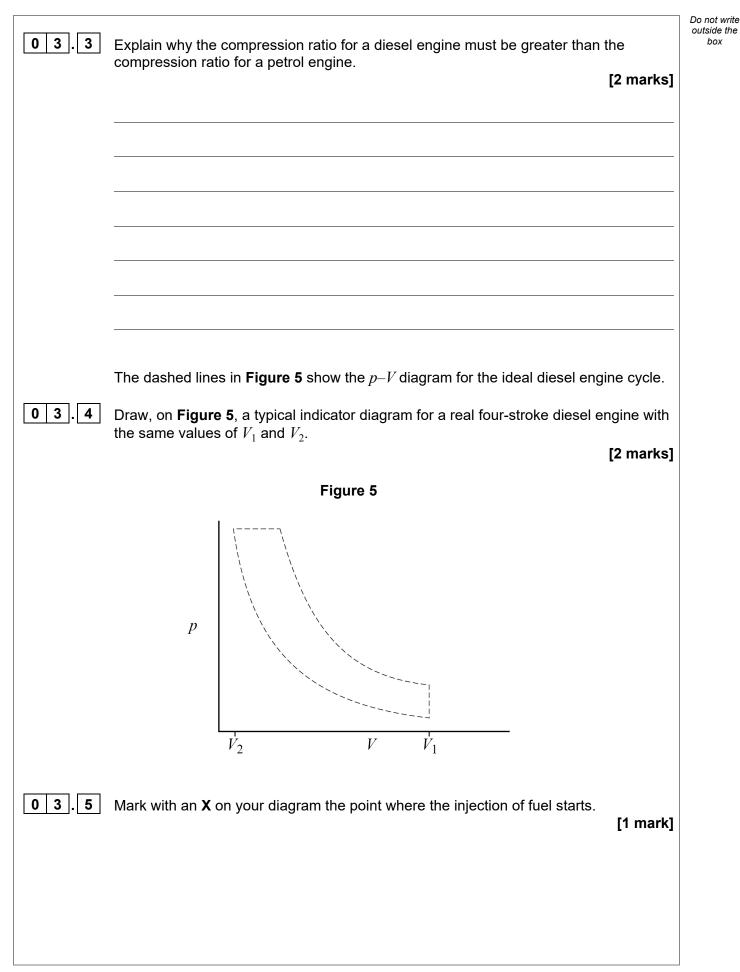


0 3.1	Explain what is meant by an adiabatic change.	Do not write outside the box
	[1 mark]	



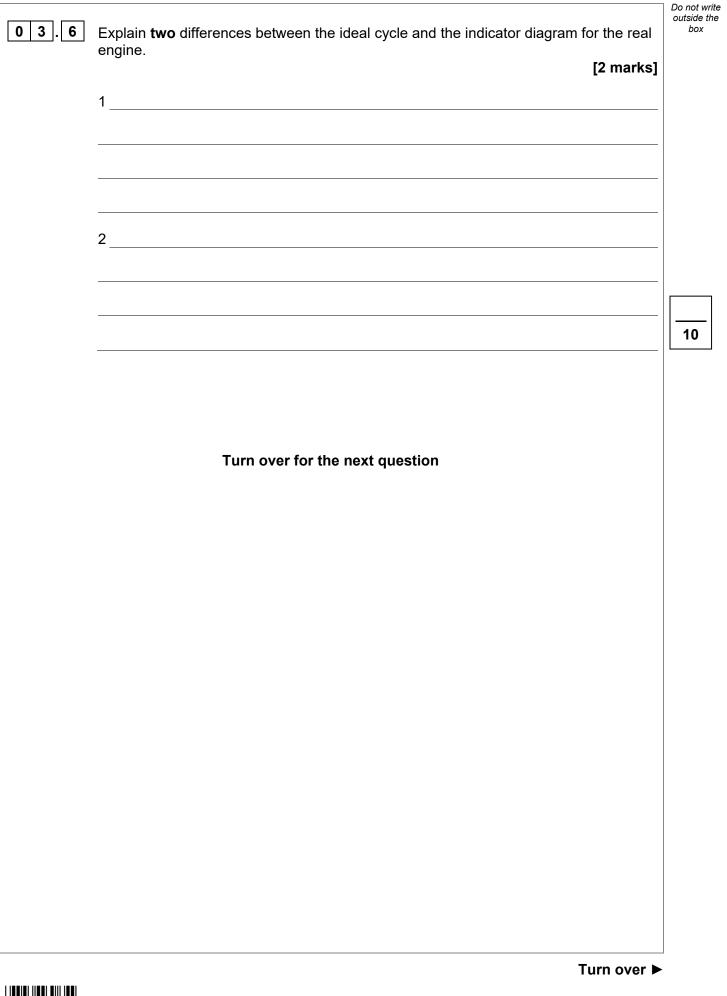


Turn over ►

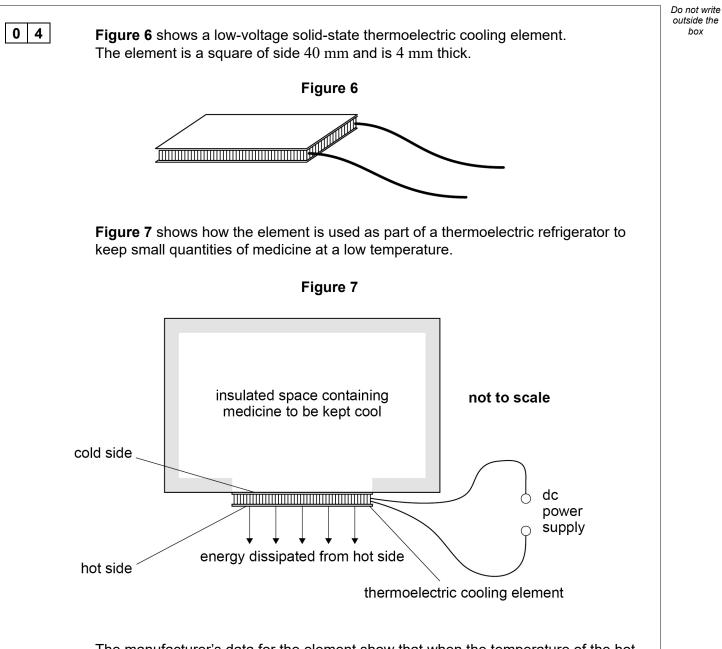




box







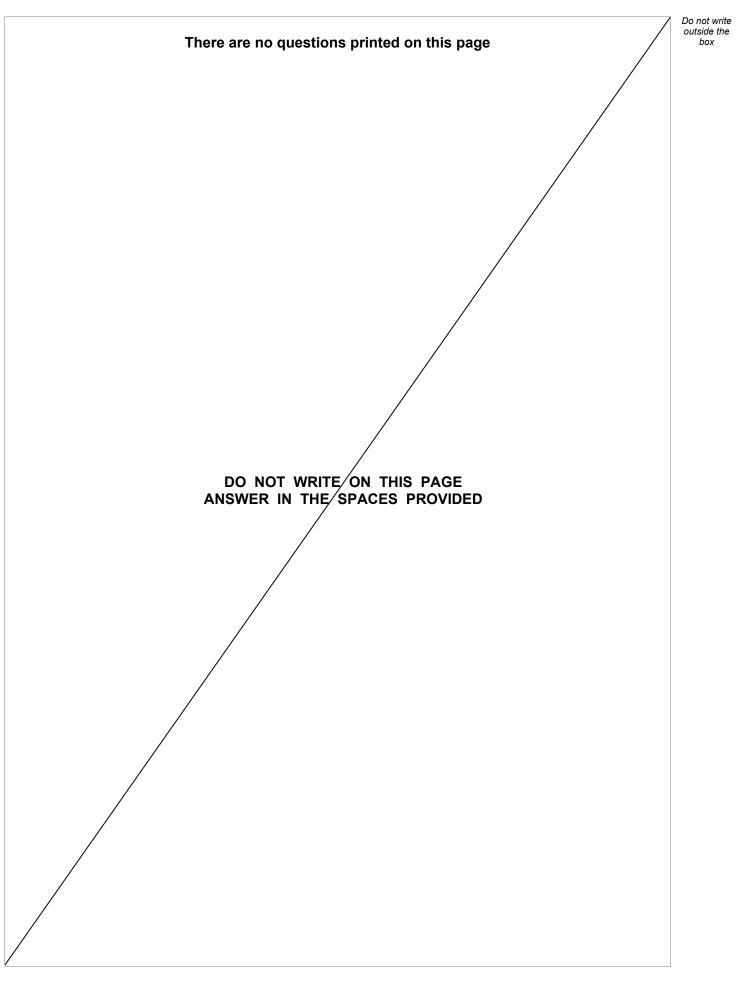
The manufacturer's data for the element show that when the temperature of the hot side is $35 \,^{\circ}$ C and the temperature of the cold side is $5 \,^{\circ}$ C:

- the rate at which energy is dissipated from the hot side is $65\ \mathrm{W}$
- the electrical power supplied is 28 W.



		Do not write outside the
04.1	It is claimed that the coefficient of performance (COP) of a thermoelectric refrigerator is much less than the COP of an ideal refrigerator.	box
	Discuss whether the claim is valid for the thermoelectric refrigerator in this question. [4 marks]	
04.2	Suggest why a small value of the COP might be acceptable for this particular application of a thermoelectric cooling element. [2 marks]	
		6
	END OF QUESTIONS	







Question number	Additional page, if required. Write the question numbers in the left-hand margin.



Question number	Additional page, if required. Write the question numbers in the left-hand margin.
	Copyright information
	For confidentiality purposes, all acknowledgements of third-party copyright material are published in a separate booklet. This booklet is published after each live examination series and is available for free download from www.aqa.org.uk.
	Permission to reproduce all copyright material has been applied for. In some cases, efforts to contact copyright-holders may have been unsuccessful and AQA will be happy to rectify any omissions of acknowledgements. If you have any queries please contact the Copyright Team.
	Copyright © 2022 AQA and its licensors. All rights reserved.



